THE LONG & FOSTER MARKET MINUTE™

FOCUS ON: GLEN MILLS, CHADDS FORD, AND THORNTON HOUSING MARKET FEBRUARY 2025

Zip Code(s): 19342, 19317, 19373 and 19319

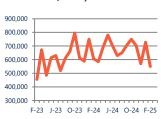


Units Sold

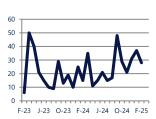
Active Inventory 54



Median Sale Price \$550,000



Days On Market



Up Vs. Year Ago

Up 23% Vs. Year Ago

Down -9% Vs. Year Ago

Up Vs. Year Ago

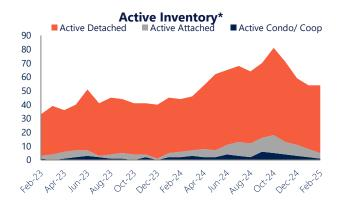


Units Sold

With relatively few transactions, there was an increase in total units sold in February, with 24 sold this month in Glen Mills, Chadds Ford, and Thornton. This month's total units sold was higher than at this time last year, an increase from February 2024.



Versus last year, the total number of homes available this month is higher by 10 units or 23%. The total number of active inventory this February was 54 compared to 44 in February 2024. This month's supply remained stable as compared to last month.





Median Sale Price

Last February, the median sale price for Glen Mills, Chadds Ford, and Thornton Homes was \$606,738. This February, the median sale price was \$550,000, a decrease of 9% or \$56,738 compared to last year. The current median sold price is 24% lower than in January.

Median sale price is the middle sale price in a given month. The same number of properties are above & below the median.

Glen Mills, Chadds Ford, and Thornton are defined as properties listed in zip code/s 19342, 19317, 19373 and 19319.



THE LONG & FOSTER

MARKET MINUTE™

FOCUS ON: GLEN MILLS, CHADDS FORD, AND THORNTON HOUSING MARKET FEBRUARY 2025

92.0%

Zip Code(s): 19342, 19317, 19373 and 19319

New Listings

60

50

40

27

Down -16% Vs. Year Ago

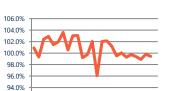
F-23 J-23 O-23 F-24 J-24 O-24 F-25

Current Contracts



Down -20% Vs. Year Ago

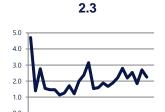
Sold Vs. List Price 99.4%



Down -2.5% Vs. Year Ago

F-23 J-23 O-23 F-24 J-24 O-24 F-25

Months of Supply



Down -28% Vs. Year Ago

F-23 J-23 O-23 F-24 J-24 O-24 F-25

Months Of Supply



New Listings & Current Contracts

This month there were 27 homes newly listed for sale in Glen Mills, Chadds Ford, and Thornton compared to 32 in February 2024, a decrease of 16%. There were 24 current contracts pending sale this February compared to 30 a year ago. The number of current contracts remained stable as compared to last February.

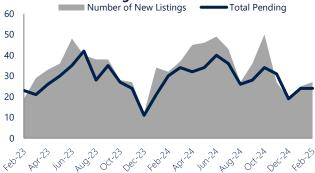
Months of Supply

In February, there was 2.3 months of supply available in Glen Mills, Chadds Ford, and Thornton, compared to 3.1 in February 2024. That is a decrease of 28% versus a year ago.

Months of supply is calculated by dividing current inventory by current sales. It indicates how many months would be needed to sell all of the inventory available at the current rate of demand.

New Listings & Current Contracts

■ Number of New Listings



Sale Price/List Price & DOM



50 Sale Price to List Price Ratio

40 In February, the average sale price in Glen Mills, Chadds Ford, and Thornton was 99.4% of the average list price, which is 2.6% lower than at this time last year.

Days On Market

This month, the average number of days on market was 28, higher than the average last year, which was 15. This increase was impacted by the limited number of sales.

Glen Mills, Chadds Ford, and Thornton are defined as properties listed in zip code/s 19342, 19317, 19373 and 19319.

*Detached, Attached, and Condo varies by local area Multiple Listing Service (MLS) definition. For more information regarding your specific market, contact one of Long & Foster's knowledgeable and experienced sales associates





